
FRONT DOOR SOLUTIONS



# A **first impression** that lasts



### Stand out effortlessly with the Schlage range of entrance door hardware.

Our Schlage door hardware offers a simple selection process, enhances the style of your home, keeps it safe and even makes it smarter.

**Protect** what matters most.



Cover Image Credit: Dennis Radermacher - Lightforge



#### A FIRST IMPRESSION THAT LASTS

Trusted to secure and decorate millions of homes around the world, Schlage creates stylish, innovative door hardware solutions. Ranging from a traditional mechanical statement to a smarter connected solution, Schlage protects what matters most.

#### FINISH YOUR HOME IN STYLE

Schlage offers a variety of finishes to complement both the front door itself and the overall style of the home, allowing homeowners to freely express their individuality.













PHYSICAL VAPOUR DEPOSITION – BLACK

BLACK/MATTE BLACK

SATIN CHROME

SATIN NICKEL

SATIN STAINLESS STEEL

EL







### Electronic

#### STRIKING AND VERSATILE, BRIDGING MODERN STYLES WITH SMART TECHNOLOGY

Schlage connected smart locks combine innovative technology with modern sleek designs, providing your home with the convenience of keyless simplicity. Pair your Schlage electronic lock with our stylish range of grand pull handles and entrance sets for a smarter and bolder first impression.



# Schlage **Encode**<sup>™</sup>

#### **MAKING HOMES SMARTER**

The revolutionary Schlage Encode™ Smart Wi-Fi Deadbolt connects directly to your home Wi-Fi. There's no need to purchase an extra accessory or hub to control your lock from anywhere, making it easy and intuitive to use.

Simply pair your lock with the Schlage Home app on your smartphone to lock and unlock your door from anywhere. You specify who has access and when by setting up to 100 codes, or send virtual keys to trusted friends, family or guests via text or email. Receive notifications when your lock has been accessed.

Total control and peace of mind at your fingertips.



ENCODE™ SMART WI-FI DEADBOLT (BLACK) SRE60120





#### ENCODE<sup>™</sup> SMART WI-FI DEADBOLT (SNP)

SRE60121

- Access by PIN, Schlage Home app, key,

- User codes can be set up as permanent,

temporary or recurring access

#### FEATURES

- Graded best in Security, Durability and Finish (BHMA Grading System)
- Built in Wi-Fi for remote access and control
- Fingerprint resistant Illuminated touch screen
- Built-in alarm
- Auto locking
- Low battery notifications - Schlage C5 cylinder
- 4 x AA alkaline batteries included - 2.4 GHz Wi-Fi technology



ACCESS

or virtual assistants

- 100 PIN code capacity

#### DOOR SPECIFICATIONS

- 54mm hole preparation easy to retrofit
- 60mm or 70mm backset (adjustable)
- 35mm to 46mm door thickness
- Extension kit available for 47mm to 64mm

#### - Works with Amazon Alexa and Google Assistant **WARRANTY**

- 3 years electronic warranty
- Limited lifetime mechanical warranty



7



# Schlage Artus

#### NARROW PROFILE SMART LOCK

Introducing the sleek Schlage Artus Smart Lock, designed with versatility to suit various door profiles. The Schlage Artus is the perfect blend of advanced technology with a modern design, offering you the ultimate security and convenience for your home.

The Schlage Artus seamlessly integrates with the Schlage Breeze app, to easily manage and monitor your lock. Retrofit from an existing mechanical solution for a seamless digital solution.

Say goodbye to lost keys and forgotten combinations!

#### **ELECTRONIC**



ARTUS SMART ENTRY NARROW PROFILE SMART LOCK (BLACK)

Furniture only: SREARTMB Furniture and lock: 30mm: SREART30MB\* 40mm: SREART40MB\* 60mm: SREART60MB\*



#### ARTUS SMART ENTRY NARROW PROFILE SMART LOCK (SNP)

Furniture only: SREARTSNP

Furniture and lock: 30mm: SREART30SNP\* 40mm: SREART40SNP\* 60mm: SREART60SNP\*

#### FEATURES

- Weather resistant (tested to IP66)
- Made from 304 grade Stainless Steel
- Disability compliant lever
- Backlit touch screen
- Built-in alarm
- Auto locking and passage mode
- Low battery notifications
- Random PIN number function protects
- your entry code
- 4 x AA alkaline batteries included



\* Product codes include mortice lock

ACCESS

- Access by PIN, Schlage Breeze app, key, or virtual assistants
- Up to 150 PIN code and 200 key tag capacity
- User codes can be set up as permanent,
- temporary or recurring access
- Remote access available with Schlage Wi-Fi
- Bridge BZ100 (sold separately)
- Works with Amazon Alexa and Google Assistant

#### DOOR SPECIFICATIONS

- 30mm, 40mm or 60mm backset options available - 35mm to 60mm door thickness

#### WARRANTY

- 2 years mechanical and electronic warranty

Schlage Artus Smart Entry Lever Set **B** SNP

9



# Schlage Resolute

#### **SMART MORTICE LOCK**

A smart look with smart technology, the Schlage Resolute is sure to impress the neighbours! For keyless simplicity and peace of mind, the Schlage Resolute is easy to operate, features Bluetooth technology and advanced security options.

Its wide profile makes it perfect for retrofitting and modernising outdated hardware, for a seamless smart solution with mortice locking.

Simplify your life with Schlage Resolute and make keyless living a breeze!

#### ELECTRONIC



RESOLUTE SMART MORTICE LOCK SET (BLACK) SRERES60MB\*



RESOLUTE SMART MORTICE LOCK (SILVER) SRERES60SE\*

#### FEATURES

- Weather resistant (tested to IP66)
- Made from 304 grade Stainless Steel
- Backlit touch screen
- Built-in alarm
- Auto locking, passage mode and privacy toggle
- Low battery notifications
- Random PIN number function protects your
- entry code
- 4 x AA alkaline batteries included



ACCESS

- Access by PIN, Schlage Breeze app, key, or virtual assistants
- Up to 150 PIN code and 200 key tag capacity
- User codes can be set up as permanent,
- temporary or recurring access
- Remote access available with Schlage Wi-Fi
- Bridge BZ100 (sold separately)

Hey Google

- Works with Amazon Alexa and Google Assistant

#### DOOR SPECIFICATIONS

- 60mm backset (or 70mm retrofit options available)- 35mm to 70mm door thickness

#### WARRANTY

- 2 years mechanical and electronic warranty

Schlage Resolute Smart Mortice Lock Set B SE

\* Product codes include mortice lock

#### SCHLAGE ELECTRONIC SELECTOR CHART

	Schlage Encode™ Smart Wi-Fi Deadbolt	Schlage Artus Narrow Profile Smart Lock	Schlage Resolute Smart Mortice Lock
			1 2 3 4 5 6 7 8 9 * 0 *
Key benefit	Use Schlage Home for easy setup and control with iOS and Android smartphones	Use Schlage Breeze for easy setup and control with iOS and Android smartphones Contains built-in lever	Use Schlage Breeze for easy setup and control with iOS and Android smartphones Contains built-in lever
Sharing access	Use Schlage Home app to manage access codes and share virtual keys	Use Schlage Breeze app to manage access codes and share virtual keys	Use Schlage Breeze app to manage access codes and share virtual keys
Remote access	Built-in Wi-Fi provides remote access – no additional accessories required	Remote access with the Schlage Wi-Fi Bridge (BZ100)	Remote access with the Schlage Wi-Fi Bridge (BZ100)
Voice assistants	Amazon Alexa Google Assistant	Amazon Alexa Google Assistant	Amazon Alexa Google Assistant
Access codes	100	Keypad: 150 Key tag: Up to 200	Keypad: 150 Key tag: Up to 200
Advanced security	Built-in alarm	Built-in alarm Random PIN number protection	Built-in alarm Random PIN number protection
Auto locking	Yes	Yes	Yes
Durability	Graded best in Security, Durability and Finish (BHMA Grading System)	IP66 rain and dust resistant	IP66 rain and dust resistant
Available finishes	Black and Satin Nickel Plate	Black and Satin Nickel Plate	Black and Silver
Warranty* - Mechanical - Electronic	Limited lifetime 3 years	2 years 2 years	2 years 2 years

 $\ast$  For the finish warranty, refer to our website allegion.co.nz/finisheswarranty





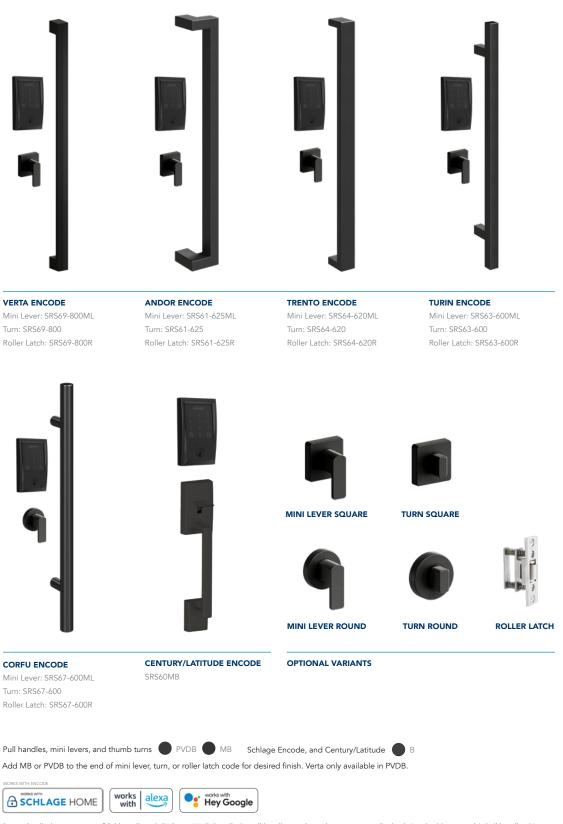


### Schlage Electronic Entrance Sets





#### BLACK




Smart deadbolt sets consist of Schlage Encode<sup>™</sup> Smart Wi-Fi Deadbolt, pull handles, and mini lever, turn, or roller latch (applicable sets only). Pull handles (Verta, Andor, Trento, Turin, and Corfu) are made from 316L marine grade stainless steel. All are available in Physical Vapour Deposition - Black (PVDB) and powder coated Matte Black (MB) (Verta is only available in PVDB). Gripset (Century/Latitude) is made from solid forged brass, with a black powder coat finish. Strike available separately for mini lever, turn, or roller latch.

### Schlage Electronic Entrance Sets



#### CLASSIC



Smart deadbolt sets consist of Schlage Encode™ Smart Wi-Fi Deadbolt, pull handles, and mini lever, turn, or roller latch (applicable sets only). Pull handles in Satin Stainless Steel (Verta, Andor, Trento, Turin, and Corfu) are made from 316L marine grade stainless steel. Gripset (Century/Latitude) is made from solid forged brass, with a Satin Nickel Plate finish. Strike available separately for mini lever, turn, or roller latch.








### Mechanical

#### SUBTLE LUSTRE IS EDGY AND ALLURING, BUT NEVER GRANDIOSE

The timeless and graceful look of a mechanical entrance solution provides that European feel, blending form with function to complement the style of your home. The Schlage range of mechanical entrance solutions offers grand pull handle designs, elegant entrance sets, deadbolts, mini levers, and thumb turns. Sophistication at your fingertips.

### Schlage Mechanical Entrance Sets





#### BLACK



#### VERTA

Mini Lever (four point): SRS49-800 Mini Lever (two point): SRS29-800 Turn (two point): SRS19-800

#### ANDOR

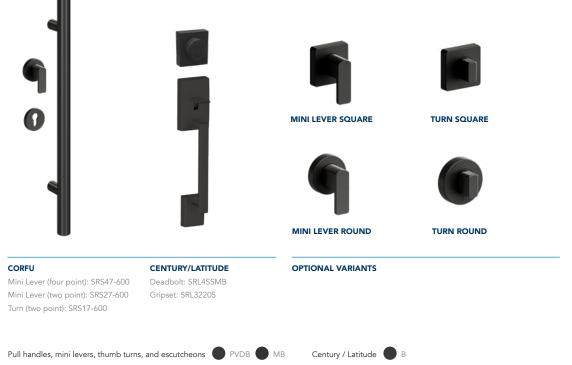
Mini Lever (four point): SRS41-625 Mini Lever (two point): SRS21-625 Turn (two point): SRS11-625

#### TRENTO

Mini Lever (four point): SRS44-620 Mini Lever (two point): SRS24-620 Turn (two point): SRS14-620

#### TURIN

Mini Lever (four point): SRS43-600 Mini Lever (two point): SRS23-600 Turn (two point): SRS13-600



Add MB or PVDB to the end of mini lever or turn code for desired finish. Verta only available in PVDB.

Entrance sets consist of pull handles, Virtus mortice lock (two or four point), escutcheon, and mini lever or turn. Pull handles (Verta, Andor, Trento, Turin, and Corfu) are made from 316L marine grade stainless steel. All are available in Physical Vapour Deposition - Black (PVDB) and powder coated Matte Black (MB) (Verta is only available in PVDB). Gripset (Century/Latitude) is made from solid forged brass, with a black powder coat finish. Strike available separately for mini lever, turn, or roller latch. Euro cylinders available separately.

### Schlage Mechanical Entrance Sets





#### CLASSIC



#### VERTA

Turn (two point): SRS19-800SSS

#### ANDOR

Mini Lever (two point): SRS29-800SSS Mini Lever (two point): SRS21-625SSS Mini Lever (two point): SRS24-620SSS Mini Lever (two point): SRS23-600SSS Turn (two point): SRS11-625SSS

Turn (two point): SRS14-620SSS

TRENTO

#### TURIN

Mini Lever (four point): SRS49-800SSS Mini Lever (four point): SRS41-625SSS Mini Lever (four point): SRS43-600SSS Turn (two point): SRS13-600SSS



Pull handles, mini levers, thumb turns, and escutcheons SSS Century/Orbit and Boston entrance set SCP

Entrance sets consist of pull handles, Virtus mortice lock (two or four point), escutcheon, and mini lever or turn. Pull handles (Verta, Andor, Trento, Turin, and Corfu) are made from 316L marine grade stainless steel. Gripsets (Century/Orbit and Boston) are made from solid forged brass, with a Satin Chrome Plate finish. Strike available separately for mini lever, turn, or roller latch. Euro cylinders available separately.







## For more than a century, Schlage has helped protect what matters most – peace of mind.

Trusted in over 40 million homes, we strive to enhance everyday life by delivering door hardware and access control solutions focused on reliable experiences, modern simplicity, thoughtful innovation, and a dedication to craftsmanship. Where some see just a door, we see an opportunity to help turn a home into a haven.

Trust your home to Schlage.

ALLEGION (NEW ZEALAND) LIMITED

 Freephone
 0800 477 869

 Email
 nzinfo@allegion.com

 www.allegion.co.nz

#### ABOUT ALLEGION™

Allegion (NYSE: ALLE) is a global pioneer in seamless access, with leading brands like CISA®, Interflex®, LCN®, Schlage®, SimonsVoss® and Von Duprin®. Focusing on security around the door and adjacent areas, Allegion secures people and assets with a range of solutions for homes, businesses, schools and institutions.

For more, visit www.allegion.co.nz



Amazon, Alexa and all related logos are trademarks of Amazon.com, Inc. or its affiliates. Google is a trademark of Google LLC.